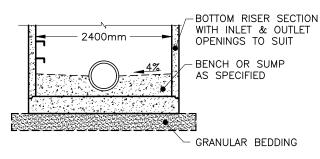
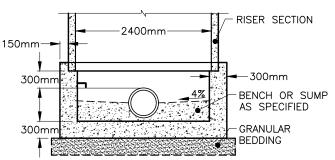
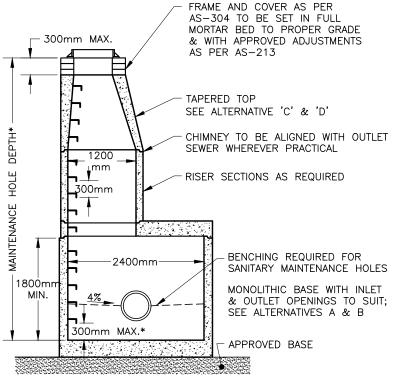
## **ALTERNATIVES**




## A. PRECAST SLAB BASE





\*MEASURED TO BENCHING OR SUMP, WHICHEVER IS APPLICABLE

# B. CAST-IN-PLACE BASE



#### NOTES:

- THE SUMP IS MEASURED FROM THE LOWEST INVERT, FOR SUMP DETAIL SEE AS-314A.
- 2. COMPACTED GRANULAR 'A' BACKFILL SHALL BE PLACED TO A MINIMUM THICKNESS OF 300mm ALL AROUND THE MAINTENANCE HOLE.
- PRECAST CONCRETE COMPONENTS SHALL BE ACCORDING TO OPSD 701 & 703 SERIES.
- 4. PIPE SUPPORT SHALL BE CLASS 'A' BEDDING TO FIRST PIPE JOINT BEYOND MANHOLE (RIGID PIPE) OR A FLEXIBLE JOINT WITHIN 900mm OF MANHOLE WALL (RIGID OR FLEXIBLE PIPE) WITH SEWER STONE BEDDING.
- 5. MAINTENANCE HOLE STEPS IN ACCORDANCE WITH AS-305.
- FROST STRAPPING FOR SANITARY MANHOLES AS PER OPSD 701.100
  TO EXTEND 2.0m BELOW FINISHED GRADE (1.0m BELOW FROST DEPTH).

NOT TO SCALE



### CITY OF WINDSOR

ENGINEERING DEPARTMENT

# PRECAST MAINTENANCE HOLE 2400mm DIAMETER

DR'N BY: SS, NB, AZ	DATE: MAR, 2017
REV. DATE: JUN, 2024	CH'KD BY (ENG): PM, JH
CH'KD BY (GEO/OPS): PJU, AL	PASSED BY: FM

CITY ENGINEER AS-314D