Opening a Heating or Plumbing Business

Your Starter Guide

This tool can be used to navigate through various requirements of opening a business. This is only a guide. It is the responsibility of the business owner to ensure they are compliant with all legislative and legal requirements.

Table of Contents

Opening a Heating or	
Plumb <mark>ing Business</mark>	1
Your Starter Guide	1
Create Your Business	2
Plan Your Location	
Apply For Your Building Permit	
Begin Construction	
Apply For a Business Licence	
Prepare To Open	9
Open your doors	10
Staying Open	11
Staying Open	12
Business Advisor, Small Business Centre	12
Zoning Coordinator	12
Building Department Permits & Inspections	12
Fire Prevention Office Windsor Fire Department	
Business Licences	12



Create Your Business

Create a plan for the type of business you will open. The Small Business Centre can help you write your plan. Book a meeting with the Small Business Centre team today.

Determine your legal structure. Starting a new business means choosing a legal structure that will suit your business needs. The Small Business Centre can help you determine what structure is right for you. Book a meeting with the Small Business Centre team today.

Register your business name. Once you have determined the right business structure for you, visit Service Ontario online or in person to register your business name and obtain your Master Business Licence. TIP: Register online at Service Ontario to beat the lines.

Identify early what permits and licences you require. BizPaL helps entrepreneurs generate a personalized list of the business permits and licences they need, for all levels of government, to start up or grow their business.

Apply for a Business Number. The Canada Revenue Agency's Business Registration Online is a one-stop, online, self-serve application that allows you to register for a Business Number, as well as four program accounts: Corporation income tax, GST/HST, and payroll.

Research the insurance you will need, such as employment insurance, worker's compensation, etc. Some are required for permits and licenses. TIP: The Canadian Business Network outlines many insurance types.

Be sure to comply with all applicable wage laws. Visit the Canada Business Network to learn more about wage laws.

If you plan to hire and train an apprentice, ensure that you understand the benefits and responsibilities. To learn more on how to hire and train an apprentice, visit Employment Ontario.

Plan Your Location

Find a location zoned for your business. The City of Windsor's zoning Coordinators can help you find a location zoned for your business. Call (519) 255-6543 to book a free consultation. TIP

- Taking over a space that was previously a heating or plumbing business can save time and construction costs, but only if the business had passed inspections and was in compliance with existing regulations.

There are different processes for heritage properties. Consult a Heritage Coordinator to learn more about the different processes for heritage properties (519) 255-6543 or email planningdept@citywindsor.ca.

Thinking of locating in a Business Improvement Area? Some Windsor Business Improvement Areas have programs like facade improvement and broken window programs that you may be able to access.


You may wish to have a licensed professional review your plan before any construction. TIP - Cosmetic changes can add time and paperwork, so consider the impact of each change on your timeline.

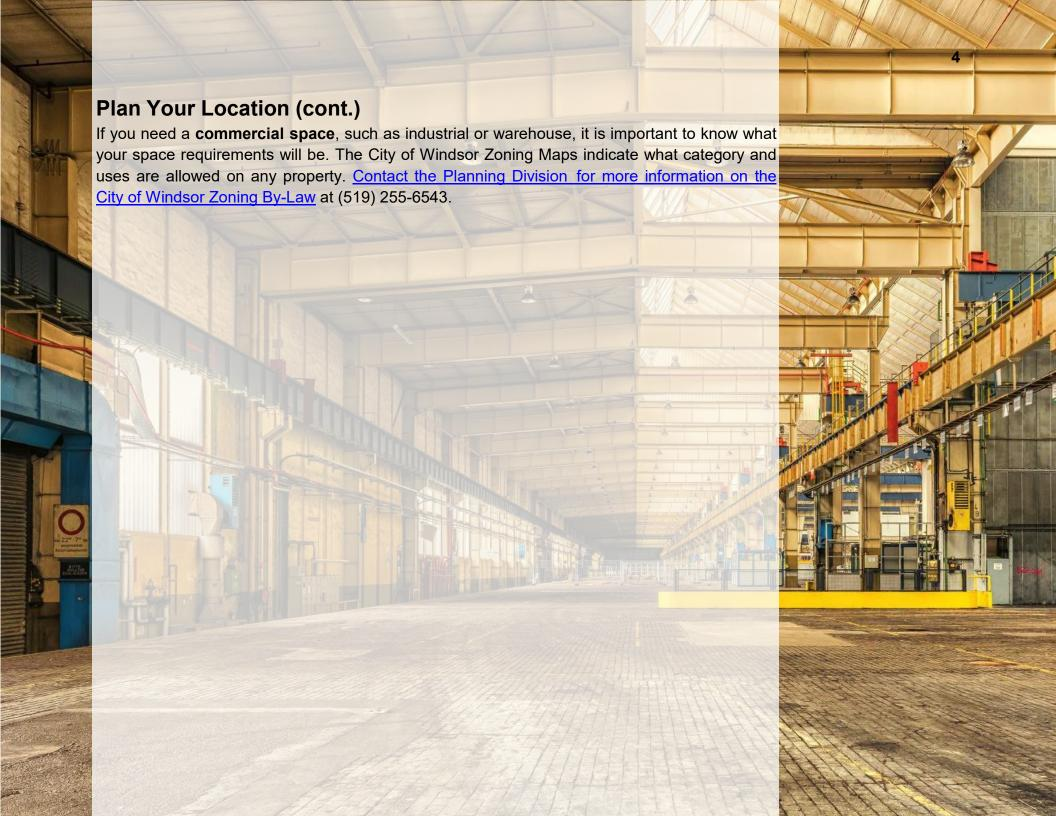
Sign your lease. Before signing your lease, speak with the City of Windsor Zoning coordinator.

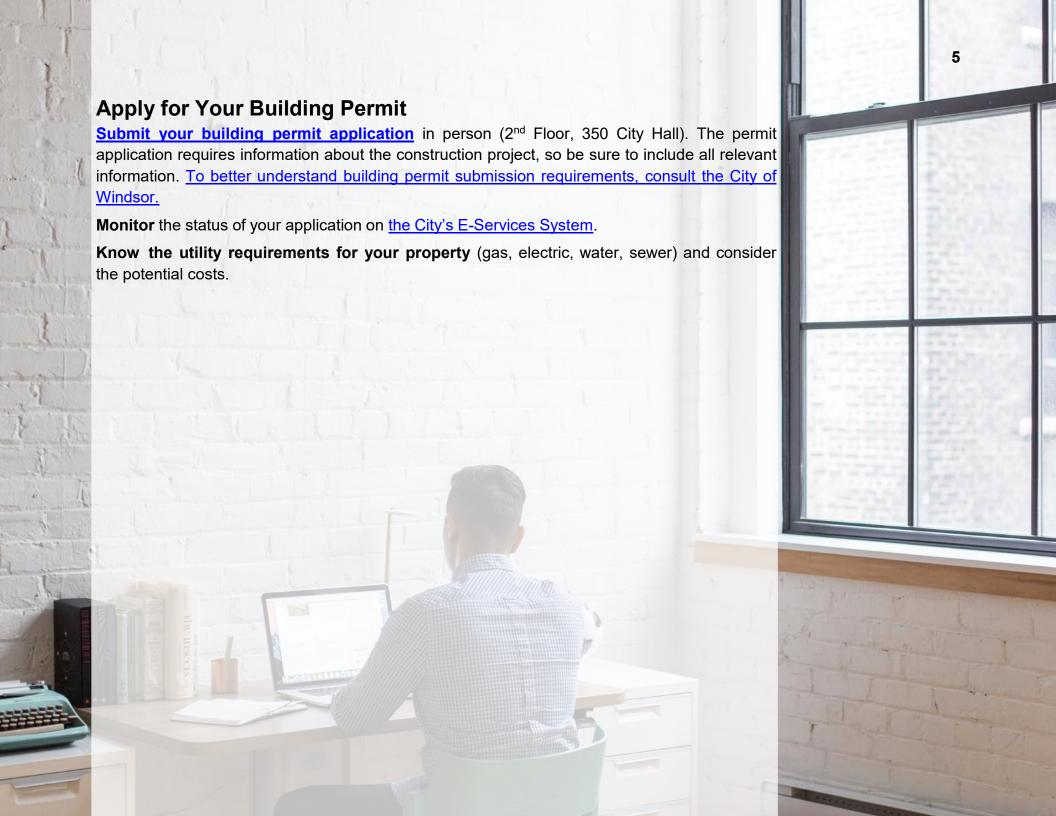
To learn what Building, Fire and Public Health inspectors often look for check out the City of Windsor Consolidated Inspector's Checklist. Health violations are sometimes identified after you open your business. Pay attention now to avoid costly changes after you are open. Contact the Windsor-Essex County Health Unit early to have them review your building plans.

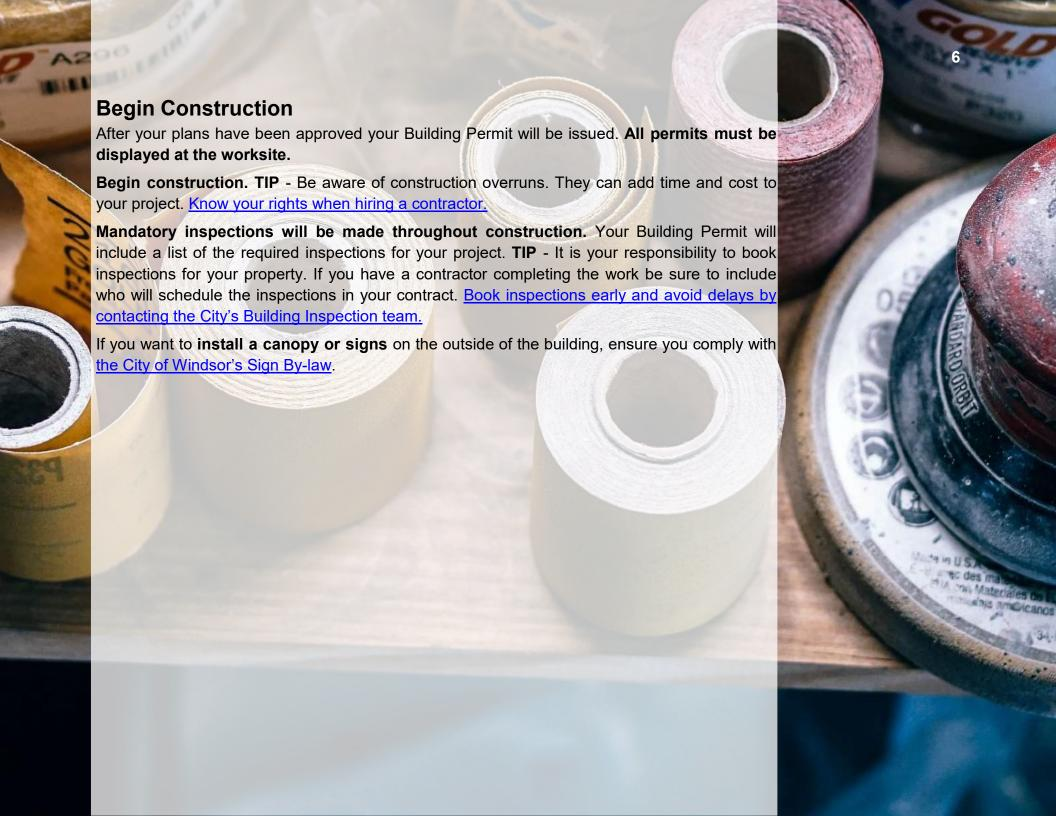
The City of Windsor offers financial incentives for building improvements that increase your assessed value. Speak with the Planning Division to learn more at (519) 255-6543.

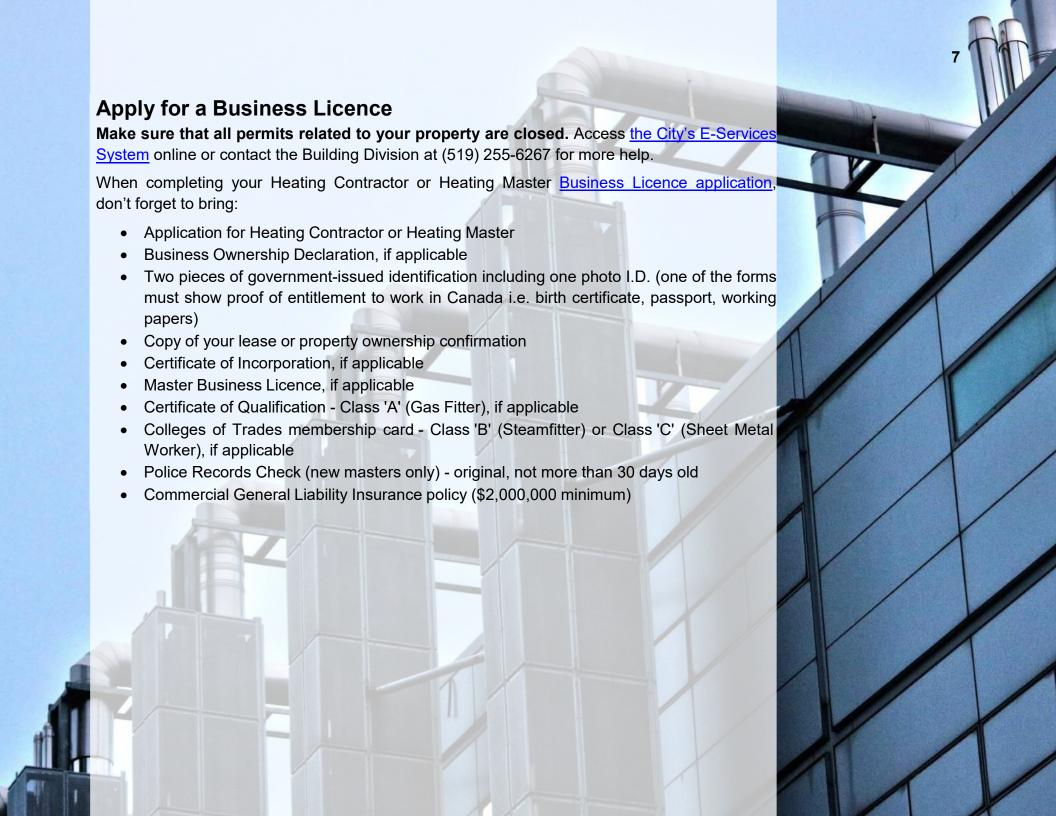
Operating your business from home? There are other guidelines required to operate a home-based business. <u>Contact the City of Windsor Zoning Division for more about operational guidelines for home based businesses</u>.











Apply for a Business Licence (cont.)

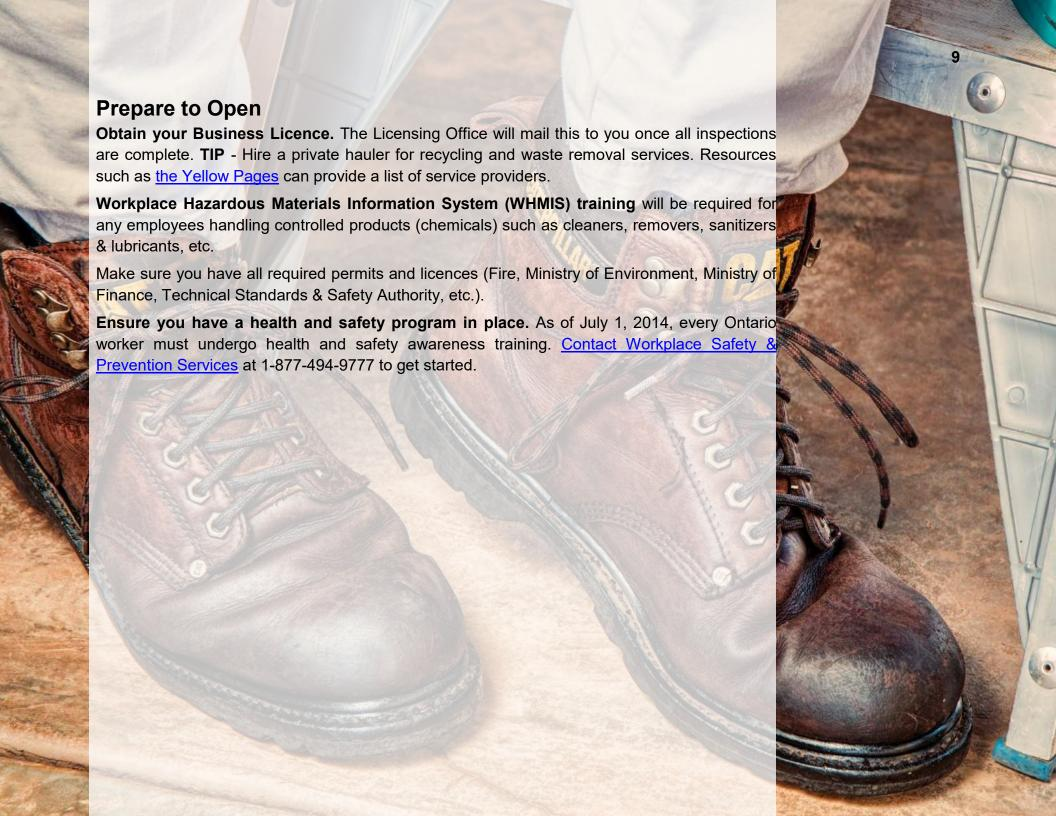
When completing your Plumbing Contractor or Master Plumber <u>Business Licence application</u>, don't forget to bring:

- Application for Plumbing Contractor or Master Plumber
- Business Ownership Declaration
- Two pieces of government-issued identification including one photo I.D. (one of the forms must show proof of entitlement to work in Canada ie. birth certificate, passport, working papers)
- Certificate of Incorporation, if applicable
- Master Business Licence, if applicable
- Ontario College of Trades Membership card
- Police Records Check (new masters only) original, not more than 30 days old
- Public Liability/Property Damage Insurance policy (\$2,000,000 minimum)

TIP - A Business Licence Application is valid for 60 days. Make sure that you plan to open within 60 days of your application date as licence fees are non-refundable once an application has expired.

Business Licences for heating and plumbing must be renewed every year on May 31st.





Open Your Doors

You've opened your doors and are operating your business.

Congratulations!

Plan ahead to keep things running smoothly.

Staying Open

Post all required permits and signs. Check federal, provincial and local requirements.

Mark your calendar. Schedule equipment maintenance and set reminders to renew your licences and certifications.

Avoid violations and be ready for inspections. Violations put employees and customers at risk, and cost you time and money.

Be ready for inspections. Random inspections can take place any time throughout the year.


Show prices and print your business name and address on receipts.

Work with your accountant to **prepare your income tax return**. <u>Visit the Canada Revenue Agency to learn more about how to prepare your income tax return</u>.

If you own your space - be prepared to pay property taxes. Installment due dates are noted on your tax bill. Contact the City of Windsor Tax Division to learn more about property taxes.

Avoid sewer backups by properly maintaining your grease interceptor or take advantage of the Downspout Disconnection Program.

Thinking of making changes to your space? A new building permit will be required when making further changes. Contact the Building Division to learn more about making changes to your space at (519) 255-6267.



Your Small Business Phonebook

Business Advisor, Small Business Centre

Send an email to the Small Business Centre: info@windsoressexsmallbusiness.com Call the Small Business Centre: (519) 253-6900 ex. 2231

Zoning Coordinator

<u>Send an email to the City of Windsor Zoning Coordinator: planningdept@citywindsor.ca</u> Call the Zoning Coordinator: (519) 255-6543

Building Department Permits & Inspections

<u>Send an email to the City of Windsor Building Department Permits and Inspections:</u> <u>buildingdept@citywindsor.ca</u>

Call the Building Department Permits & Inspections: (519) 255-6267

Fire Prevention Office Windsor Fire Department

Send an email to the City of Windsor Fire Prevention Office: wfd@citywindsor.ca Call the Fire Prevention Office: (519) 253-6573

Business Licences

Send an email to the City of Windsor Licensing Division: licenses@citywindsor.ca Call the Licensing Division: (519) 255-6200